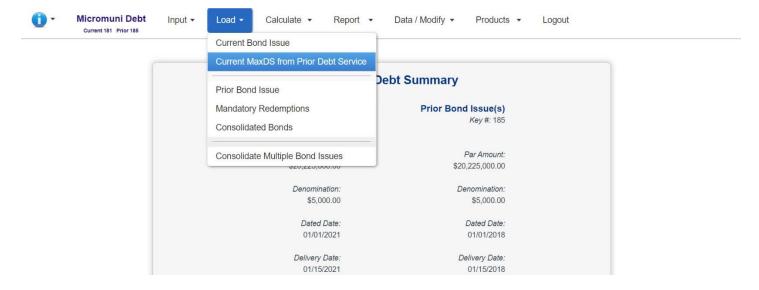
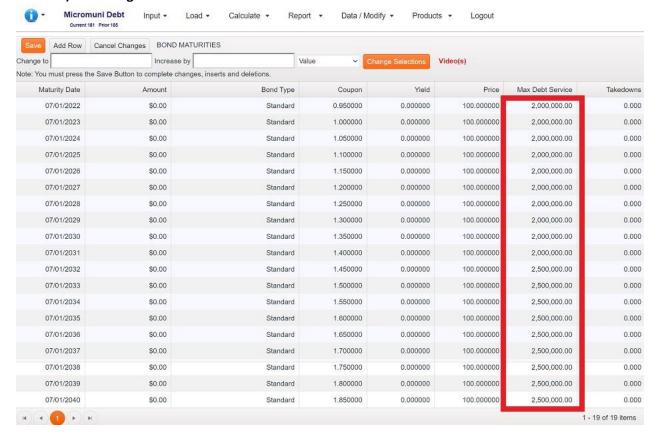
Load – Current Max Debt Service from Prior Debt Service

Micromuni Debt is a menu driven system that has the capability of handling two sets of bond issue cash flows. Each bond issue contains a complete set of information about a bond issue, such as the dated date, delivery date, first and last maturity dates, and all the cash flows that represent the debt service principal and interest repayments. The two bond issues are referred to as the "Current" and "Prior" issues.



The "Load" menu item, "Current MaxDS from Prior Debt Service" sub-menu item, allow you to copy the prior debt service to the Max Debt Service of the Current Issue. The Prior Issue can be one bond issue or a consolidation of multiple bond issue. This feature allow you to structure the Current Issue around existing debt service, or perhaps structure the Current Issue with the debt service curve as the Prior Issue (this would be the Micromuni Uniform bond solution). The original Current Issue Max Debt Service is:



The Prior Issue Debt Service is:

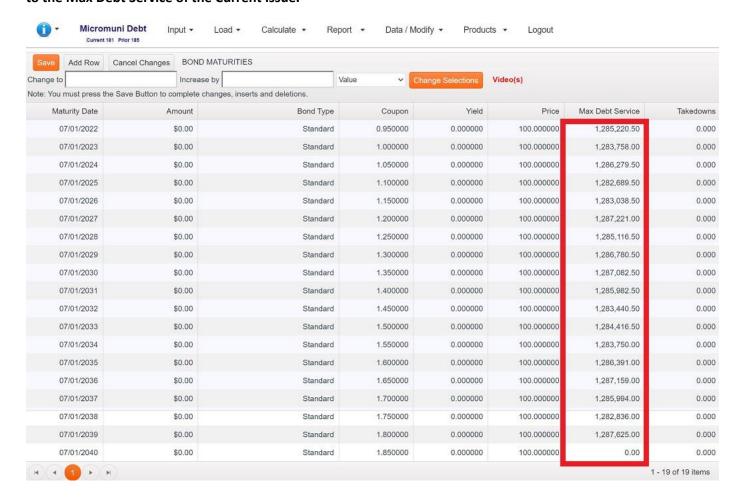
State and Local Governments Municipal Financing Project

Delivery: January 15 2018

Prior Debt Service Schedule

Date	Principal	Coupon	Yield Interest	Period Total	Fiscal Tot
7/1/2018			215,088.75	215,088.75	215,088.7
1/1/2019			215,088.75	215,088.75	
7/1/2019			215,088.75	215,088.75	430,177.5
1/1/2020			215,088.75	215,088.75	
7/1/2020	855,000.00	1.1100	215,088.75	1,070,088.75	1,285,177.5
1/1/2021	000,000.00	1.1100	210,343.50	210,343.50	1,200,777.0
	965 000 00	4.0400			4 205 607 (
7/1/2021	865,000.00	1.2100	210,343.50	1,075,343,50	1,285,687.0
1/1/2022	000000000000000000000000000000000000000	73:03:50:00	205,110.25	205,110.25	0.0000000000000000000000000000000000000
7/1/2022	875,000.00	1.3100	205,110.25	1,080,110.25	1,285,220.5
1/1/2023			199,379.00	199,379.00	
7/1/2023	885,000.00	1.4100	199,379.00	1,084,379.00	1,283,758.0
1/1/2024			193,139.75	193,139.75	
7/1/2024	900,000.00	1.5100	193,139.75	1,093,139.75	1,286,279.5
1/1/2025			186,344.75	186,344.75	77 - 17
7/1/2025	910,000.00	1.6100	186,344.75	1,096,344.75	1,282,689.5
	310,000.00	1.0100			1,202,003.0
1/1/2026	005 000 00	4.7400	179,019.25	179,019.25	4 000 000 0
7/1/2026	925,000.00	1.7100	179,019.25	1,104,019.25	1,283,038.5
1/1/2027			171,110.50	171,110.50	
7/1/2027	945,000.00	1.8100	171,110.50	1,116,110.50	1,287,221.0
1/1/2028			162,558.25	162,558.25	
7/1/2028	960,000.00	1.9100	162,558.25	1,122,558.25	1,285,116.5
1/1/2029			153,390.25	153,390.25	
7/1/2029	980,000.00	2.0100	153,390.25	1,133,390.25	1,286,780.5
1/1/2030	200,000,00	2.0.00	143,541.25	143,541.25	.,,200,,,00.0
	1,000,000,00	2.1100			1 207 002 0
7/1/2030	1,000,000.00	2.1100	143,541.25	1,143,541,25	1,287,082.5
1/1/2031			132,991.25	132,991.25	
7/1/2031	1,020,000.00	2.2100	132,991.25	1,152,991.25	1,285,982.5
1/1/2032			121,720.25	121,720.25	.,,
7/1/2032	1,040,000.00	2.3100	121,720.25	1,161,720.25	1,283,440.5
1/1/2033			109,708.25	109,708.25	
7/1/2033	1,065,000.00	2.4100	109,708.25	1,174,708.25	1,284,416.5
1/1/2034	WASTERNOOTS	(100 Silv)	96,875.00	96,875.00	47244333
7/1/2034	1,090,000.00	2.5100	96,875.00	1,186,875.00	1,283,750.0
1/1/2035	1,000,000,00	2.0100			1,200,100.0
	4 400 000 00	2.6400	83,195.50	83,195.50	4 000 001 0
7/1/2035	1,120,000.00	2.6100	83,195.50	1,203,195.50	1,286,391.0
1/1/2036	2000-2000-00-000	92/1927/04/00/0	68,579.50	68,579.50	
7/1/2036	1,150,000.00	2.7100	68,579.50	1,218,579.50	1,287,159.0
1/1/2037			52,997.00	52,997.00	(Phiconomorphism
7/1/2037	1,180,000.00	2.8100	52,997.00	1,232,997.00	1,285,994.0
1/1/2038			36,418.00	36,418.00	44 AV
7/1/2038	1,210,000.00	2.9100	36,418.00	1,246,418.00	1,282,836.0
1/1/2039			18,812.50	18,812.50	- 120210001
7/1/2039	1,250,000.00	3.0100	18,812.50	1,268,812.50	1,287,625.0
171/2039	1,230,000.00	3.0100	10,012.00	1,200,012.00	1,207,025.0
	20,225,000.00		6,125,911.75	26,350,911.75	
			16,729.13	16,729.13	
	20,225,000.00		6,109,182.62	26,334,182.62	
			· · · · · · · · · · · · · · · · · · ·	—————————————————————————————————————	
	Dated: 01/1/2018 and	Delivery: 01/15/2018			
	Bond Years		256,242.500		
	Average Coupon		2.39066968		
1	Average Life		12.669592		
	NIC%		2.463679		
	TIC%		2.451039		
	Weighted N I C %		2.463679		
	Weighted Bond Years		256,242,500		

Using the "Load" menu item, "Current MaxDS from Prior Debt Service" sub-menu item, copies the prior debt service to the Max Debt Service of the Current Issue.



Micromuni Debt has copied the corresponding fiscal totals to the Maximum Debt Service column of the Current Issue. Note: the Prior Issue only has fiscal totals to 2039, so the Current Issues Max Debt Service is 0.00. You will have to manually set this value. Only the fiscal totals of the Prior Issues are moved to the Current Issue Max Debt Service.

This is a powerful command that is beneficial for structuring Current Issue Debt Service proportional to the Prior Issue Debt Service. Solve Uniform solution or Wraparound Solve Uniform.